

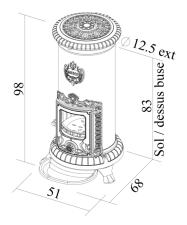


The Petit Godin has an iconic look that makes it the main attraction in any home. It features beautiful cast iron embellishments that come in a range of designer colours. The Petit Godin's beautiful, unique design is so versatile, it doubles as both an efficient fireplace and a statement piece, standing out against the backdrop of any modern or classic home.

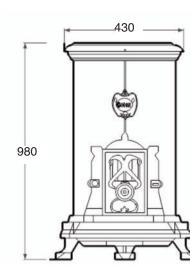


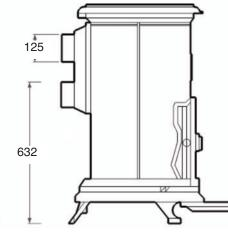
FEATURES & BENEFITS:

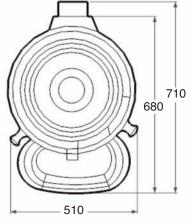
- Timeless, unique fireplace design
- 10 beautiful colours to choose from
- Heat output up to 220sq.m
- Weight 100kg
- Front & top loading fuel
- Fuel: wood burning, logs up to 25cm and 50cm vertical
- Flue size 125mm
- Fireplace all cast iron and enamelled steel
- Advantage positioning of logs vertically allows for longer burn time up to 7-8 hours

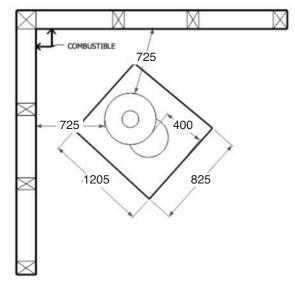


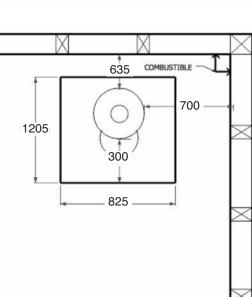
GODIN PETIT STANDARD INSTALLATION











HEATER DIMENSIONS

Height = 955mm Width = 425mm Depth = 710mm Weight = 102kg

HEARTH REQUIREMENTS

Minimum Width = 825mm Minimum Depth = 1205mm From door to front of hearth = 300mm Hearth thickness = 20mm

DATA SPECIFICATION

Heating Capacity = 160 sq m Flue Type - 6" /150mm Triple skin flue Report Number: ASFT17048

CLEARANCE FROM NON COMBUSTIBLE MATERIAL

Rear = 100mm Side = 100mm Corner = 100mm

CLEARANCES FROM COMBUSTIBLE MATERIAL

Rear = 635mm Side = 700mm Corner = 725mm

CHEMINEE PTY LTD

EMAIL sales@cheminee.com.au

WEBSITE www.Cheminee.com.au

IMPORTANT:

Appliance and Flue kit to be strictly installed in accordance to AS/NZS 2918:2001 and the appropriate requirements of the relevant codes. Installer to be a qualified licensed person.

PHONE 02 9564 2694 FAX 02 9569 8802 SHOWROOM 118 Stanmore Road, Stanmore (Corner Wemyss St) NSW

April 2018